Required parking Places for different functions:

Office: m2/20

Trade (shop): m2/10 up to 100m2

m2/20 above 100m2

Consumer space (coffee): m2/5

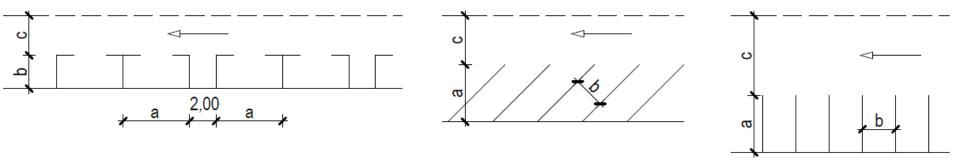
Industrial (production): m2/200

Storage: m2/1500

Entertainment: m2/50

Required sizes of parking places for cars

sizes of	Type of parking places											
parking places	Paralell			60°-os			45°-os			90° _		
	а	b	С	а	b	С	а	b	С	а	b	С
	5.00	2,50	2.00	5,70	2,50	4.00	5,20	2,50	2.50	5,50	2,50	5.00
cars	5,00	(2,00)	3,00	(5,20)	(2,30)	4,00	(4,70)	(2,30)	3,50	(5,00)	(2,30)	5,00



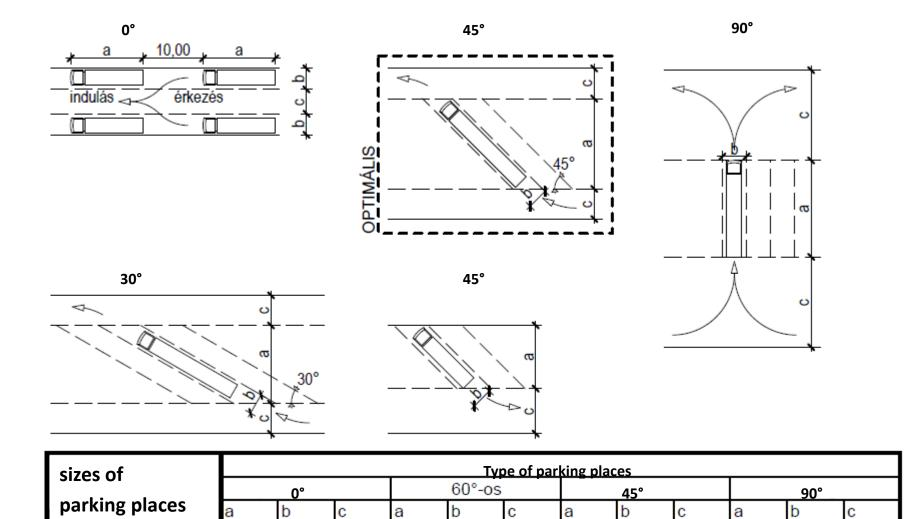
Required sizes of parking places for trucks

7,00

(6,00) (2,50)

trucks

3,00



7,20

(6,50) (3,00)

3,50

3,50

7,00

(6,20)

5,00

3,50

(3,00)

7,00

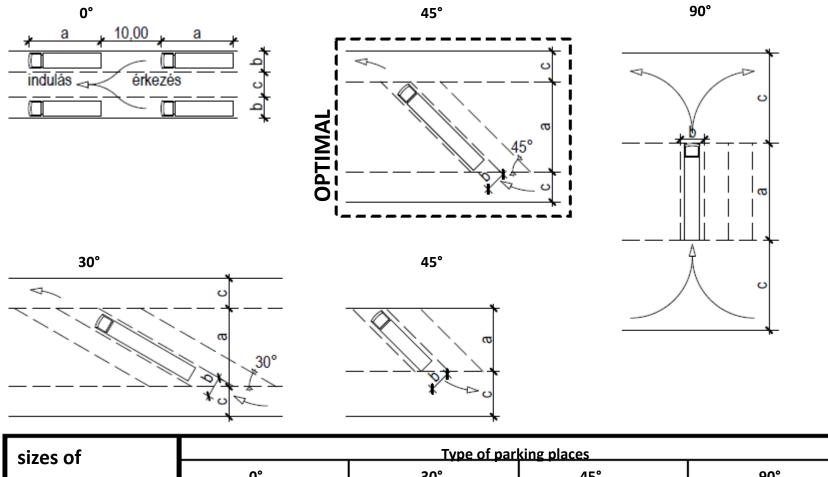
(6,00) (3,00)

4,00

3,50

6,50

Required sizes of parking places for trucks



sizes of	Type of parking places											
	0°			30°			45°			90°		
parking places	а	b	С	a	b	С	а	b	С	а	b	С
	7,00	3,00	2.50	7,20	3,50	E 00	7,00	3,50	4.00	7,00	3,50	6.50
trucks	(6,00)	(2,50)	3,50	(6,50)	(3,00)	5,00	(6,20)	(3,00)	4,00	(6,00)	(3,00)	6,50

Typical turning situations:

